

1H13 RESULTS





AGENDA



HIGHLIGHTS

INDUSTRY AND COMPANY

PROJECTS

FINANCIAL RESULTS



- ✓ **Dividends** equivalent to 100% of 2012's net income, for an amount of USD 56,178,411,82, or USD 0.0533351281 per share, were paid on May 16.
- ✓ In April 2013, E.CL completed the first stage of its US\$170 million, 2011-2015 environmental investment, which consisted of the installation of six bag filters at its coal-fired plants in Tocopilla and Mejillones, hence reducing particle matter emissions to comply beforehand with new regulations.
- ✓ In January, Feller Rate (associated to Standard & Poor's) **upgraded** the local rating of E.CL to **A+**, from A, with stable outlook.
- ✓ In March, Codelco initiated an **arbitration** against E.CL regarding a PPA signed in November 2009, for an amount presumably up to USD 42.8 million plus interests. E.CL is convinced that it has fully complied with the terms of the contract and, therefore, **believes the proceeding will be rejected.**
- ✓ In the first days of July 2013, E.CL inaugurated **El Águila I, a 2MW pilot solar power plant** connected to the SING.
- ✓ Between June 1 and June 28, the **Mejillones LNG terminal was closed** for maintenance works and the connection of an onshore storage tank, causing a reduction in E.CL's gas generation in 2Q13.



Financial Highlights (US\$ million)	1H12	1H13	Var. %
Operating Revenues (US\$ million)	602.2	592.4	-3%
EBITDA (US\$ million)	145.2	117.9	-19%
EBITDA margin (%)	24%	20%	-17%
Net income (US\$ million)	46.6	8.1	-83%
Net debt (US\$ million)	602.6	609.9	1%
Energy sales (GWh)	4,674	4,805	3%
Net generation (GWh) (*)	4,536	4,242	-2%
Spot purchases, net (GWh) (*)	225	591	63%

^(*) Before transmission losses.

More expensive generation and spot energy purchases as a result of planned and forced plant outages and disconnection of LNG terminal in June.



AGENDA



• HIGHLIGHTS

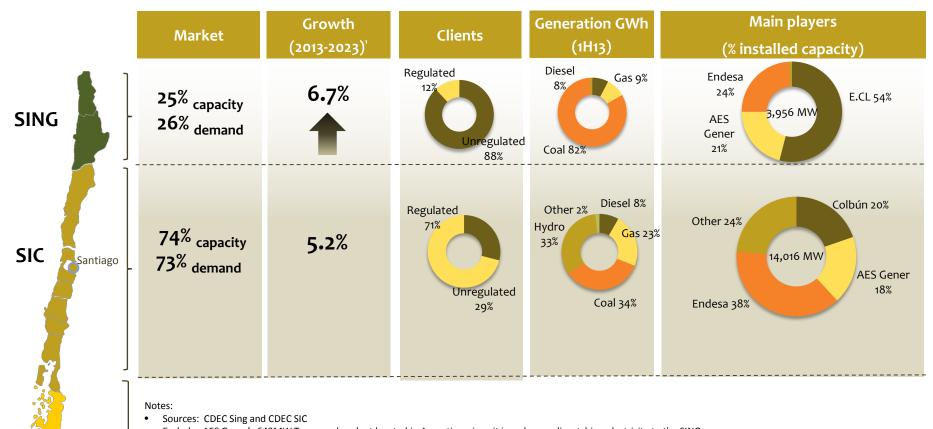
INDUSTRY AND COMPANY

PROJECTS

FINANCIAL RESULTS



Chilean electricity industry – 1H13



- Excludes AES Gener's 643MW Termoandes plant located in Argentina, since it is no longer dispatching electricity to the SING.
- Considers 50% Endesa-owned Gas Atacama and Celta as Endesa in the SING.
- In the SIC, Endesa includes Pangue and Pehuenche.
- AES Gener includes its 50%-owned Guacolda as well as EE Ventanas, and E. Santiago.

Source: CNE. Expected sales growth based on projection by Comisión Nacional de Energía (CNE) as per the Informe Técnico Definitivo Precio Nudo SING/SIC – April 2013.

• Chile's power sector is divided into two major subsystems with distinct characteristics...

Aysén and

Magallanes

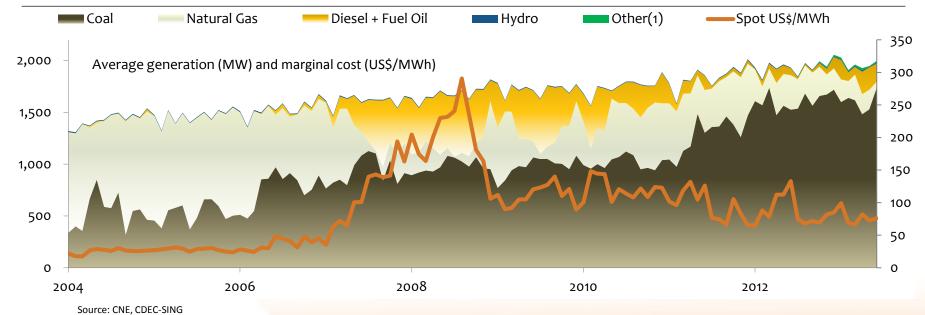
E-CL SOF 2002 INDUSTRY

Characteristics of the SING

- ✓ Nearly 100% of installed capacity based on coal, natural gas (LNG) and diesel
 - No exposure to hydrologic risk
- ✓ Long-term contracts with unregulated clients (mining companies) account for 90% of demand
 - > Flexibility to negotiate prices and supply terms
- Current demand of around 2,000 MW

¹ Solar and Co-generation

✓ Strong mining activity will lead to an expected average annual growth rate of 6.7% for the 2013-2023 period



... providing E.CL with growth opportunities in a stable regulatory framework



Mining sector in Chile: Announced investments in new projects

Mining Project	Estimated investment	Estimated copper	Possible production	Sponsor	International Rating
	(US\$ mm)	production	start date	·	(Moody's/S&P)
Spence (expansion)	\$3,000	130 Th TPA		BHP Billiton	A1/A+
Collahuasi (Phase III)	\$6,500	540 Th TPA	2018	Anglo American and Xstrata	Baa1/BBB+1
El Abra (expansion)	\$ 5,000	300 Th TPA	2018	Freeport and Codelco	Baa3/BBB³
Antucoya	\$ 1,900	85 Th TPA	2015	Antofagasta PLC	N/A
Lomas Bayas (Phase III)	\$1,600	70 Th TPA	2018	Xstrata	Baa2/BBB+
Telégrafo/Caracoles	\$7,000	300 Th TPA + Au	>2018	Antofagasta PLC	_

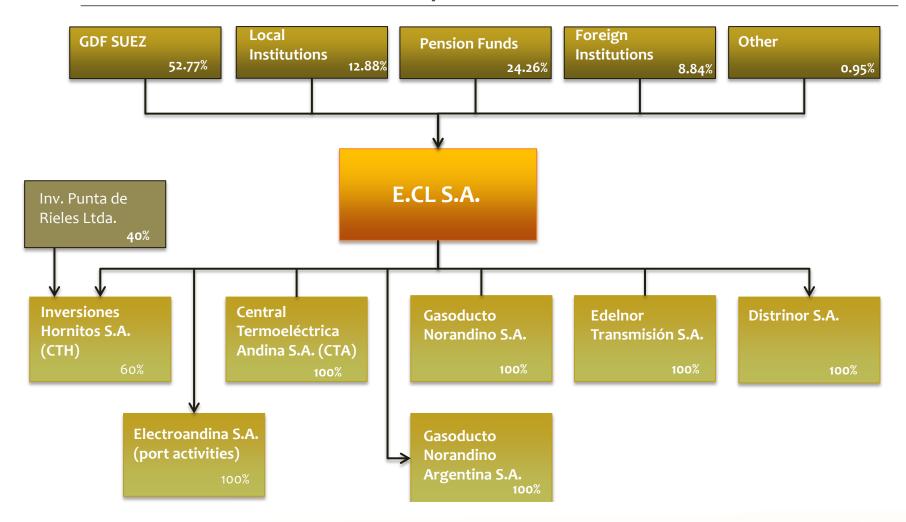
Note: Only includes main projects in the SING, which have not yet contracted their power supply.

Sources: Cochilco, corporate web sites, Reuters, Bloomberg, Nueva Minería and others.

Despite the postponement of some mining projects, electricity demand in the SING is expected to double by 2023



Ownership structure (as of end-June 2013)



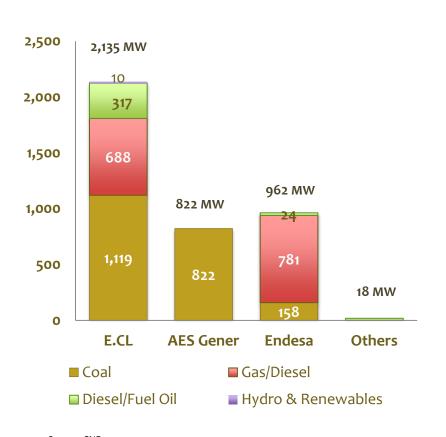
E.CL has a diversified shareholder base and is controlled by GDF SUEZ, the world's largest utility.

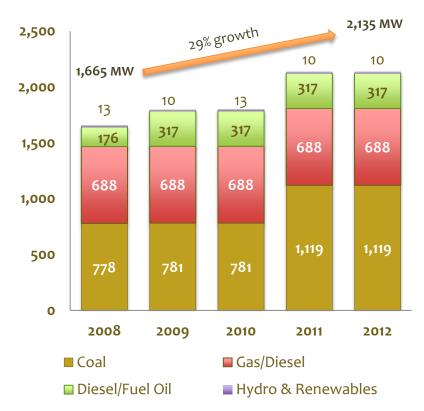


Installed capacity – SING & E.CL

SING - Gross installed capacity – June 2013 (MW)

E.CL - Growth in installed capacity in recent years





Source: CNE

AES Gener excludes Termoandes (located in Argentina and not available for the SING)

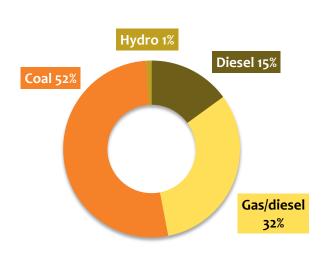
Endesa includes the full capacity of 50%-owned Gas Atacama

E.CL is by far the largest and most diversified electricity supplier in the SING, currently serving more than 60% of its total demand

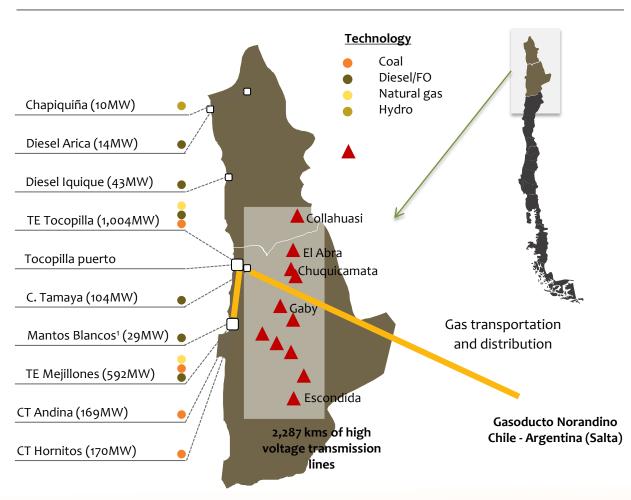


Installed Capacity (June 13)

E.CL's Assets



2,135 MW



E.CL operates cost-efficient coal and gas generation plants, back-up units, transmission assets, a gas pipeline, a port...



Evolution of PPA portfolio balance

	Average realized monomic tariff (USD/MWh)		Average estimated consumption (MWh/h)				
	1H12	1H13	2H13	2014	2015	2016	2017
A) "Contractable" efficient capacity		1,165	1,165	1,165	1,165	1,165	
Regulated client (EMEL) Unregulated clientes (mining and industrial) B) Estimated consumption (w/PPA)	105 124 s)	94 115	205 999 1,204	215 954 1,169	226 948 1,174	237 906 1,143	249 791 1,040
B/A) Percentage presently contracted			103%	100%	101%	98%	89%
A - B) Demand to be recontracted			-39	-4	-9	22	125

- √ 80%+ of sales through contracts with leading mining companies including Codelco (A+)
- ✓ **Sole provider** to SING's distribution companies (EMEL: BBB) through 2026
- ✓ Long-term contracts → Remaining average life of PPAs of approximately 10 years
- ✓ Long-term client relationships and operational excellence → low re-contracting risk

Notes: "Contractable" efficient capacity is measured as coal-based gross installed capacity minus spinning reserve, self-consumption and estimated FOR, plus 225 MW of gas capacity. Unregulated clients' estimated consumption considers an 85% load factor; PPAs with tariffs linked to marginal cost are excluded since they do not occupy assets; a 5% annual growth rate is considered for the EMEL PPA.

Long-term contracts with credit-worthy clients...

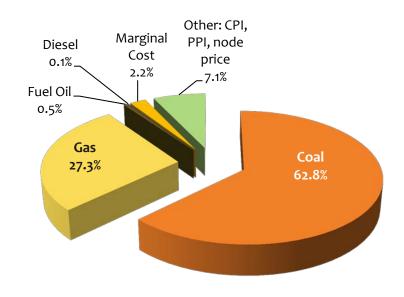




Indexation of the EMEL PPA

- ✓ Timetable of tariff adjustments: May and November of each year
- ✓ Capacity: node price evolution
- Energy: 40% US CPI, 60% Henry-Hub
 - Based on the average of figures from months n-3 to n-6
 - However, automatic adjustment in case of any variation of 10% (or higher)

Overall indexation applicable for 2013



As a percentage of effective demand

... matched with an aligned cost structure, through indexation formulas in PPAs.



AGENDA



• HIGHLIGHTS


INDUSTRY AND COMPANY

PROJECTS

FINANCIAL RESULTS



Infraestructura Energética Mejillones (IEM)



Characteristics						
Gross capacity (IEM1 & IEM2)	2 x 375 MW					
Net capacity	2 x 320 MW					
Availability (plant factor)	90%					
Location	Mejillones					
Associated infrastructure	Mechanized port (Capesize carriers)					
Transmission line IEM1	New 170-km, 220kV, 350 MVA T.Line					
Transmission line IEM2	Expansion existing Chacaya-Crucero 220 kV T.Line					

- ✓ This 2 x 375 MW pulverized coal-fired project will represent a US\$1.0 to 1.7 billion investment depending on whether one or two plants are built (first unit is independent from the second)
- ✓ Significant development: environmental license obtained, EPC contract well advanced
- ✓ The go-ahead is contingent upon the closing of power purchase agreements (PPAs)

Infraestructura Energética Mejillones (IEM), a major project with the strictest environmental standards



Eléctrica Monte Redondo (EMR)

- EMR operates in the SIC, is owned by GDF SUEZ, and comprises a 48MW wind farm in operations and the 34MW Laja Hydro plant under construction (estimated COD 2H13).
- ✓ GDF SUEZ has stated that E.CL will be its investment vehicle for the electricity generation business in Chile.
- ✓ E.CL intends to acquire EMR from GDF SUEZ once the Laja plant is completed.
- ✓ As a transaction between related companies, it will be subject to strict corporate transparency standards.
- The "Comité de Directores", with majority of independent Board members, will be in charge of analyzing the conditions and providing a recommendation for this potential acquisition.



Eléctrica Monte Redondo (EMR), an opportunity to expand into non-conventional renewables



El Águila I and II




- ✓ E.CL has the operational and commercial skills to be a leading player in solar-based electricity generation in the SING.
- El Águila I (2MW) has been developed as a pilot project and was inaugurated in July 2013.
- El Águila II (40MW) is under development:
 - Expected CAPEX: US\$80 million (*)
 - The environmental permit application has been approved
 - Timetable contingent on closing PPAs.



SIC-SING interconnection

- ✓ E.CL is well positioned to supply power to the ongoing sizeable mining development in the northern area of the SIC ("Norte Chico").
- ✓ GDF SUEZ and E.CL are leading a private initiative to build the transmission line required to connect both grids. It is currently the only project with approved environmental permits.



The SIC-SING interconnection would open untapped markets for E.CL



Environmental CAPEX



- ✓ Stricter particle-matter and gas (NOx and SOx) emission requirements were approved by Chilean authorities in 2011.
- ✓ E.CL is investing to comply with the new emission requirements well before the due dates.
- ✓ The estimated CAPEX will amount to approximately US\$170 million over the 2011-2015 period, of which more than half has already been incurred.
- In April 2013, E.CL completed the first stage of the program, which consisted of the installation of six bag filters at its coal-fired plants in Tocopilla and Mejillones, hence reducing particle matter emissions.

Relevant investments in environmental improvement

PROJECTS

Innovation and sustainability







E.CL is committed to continuous social and environmental improvement.

Approved CAPEX program

CAPEX (US\$ million)	1H13	2H13	2014	2015	2016	2017	2018
Generation: (Major maintenance)	47	22	29	61	25	18	59
Generation: (Environmental project)	14	38	29	-	-	-	-
		0					
Transmission	2	28	15	7	7	7	7
Dovolonment	4	18	8	8	8	8	8
Development	4	10	J	- G	J	O	J
Other	4	11	1	2	3	1	2
TOTAL	71	117	82	78	43	34	76

Notes:

- 1. "Development" includes only the El Águila 1 and other minor projects, as well as early development of major ones (IEM, El Águila 2, the Calama wind farm etc.)
- "Other" includes port assets, supporting equipment, IT etc.

The approved CAPEX program includes investments to extend the lifetime of our generation units.



AGENDA



• HIGHLIGHTS

INDUSTRY AND COMPANY

PROJECTS

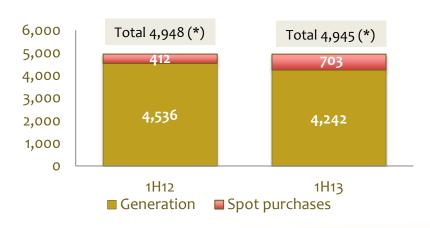
• FINANCIAL RESULTS



Electricity sales (GWh)

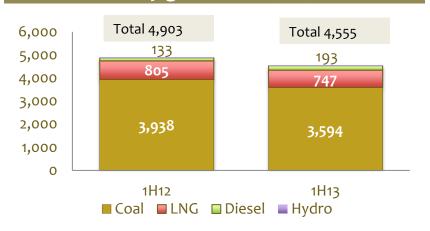


Electricity available for sale (GWh)

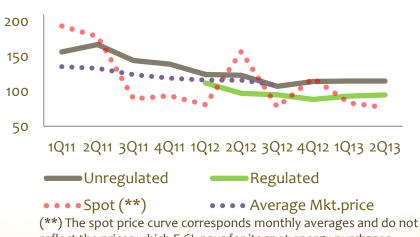


(*) before transmission losses

Gross electricity generation (GWh)



Average monomic prices (US\$/MWh)



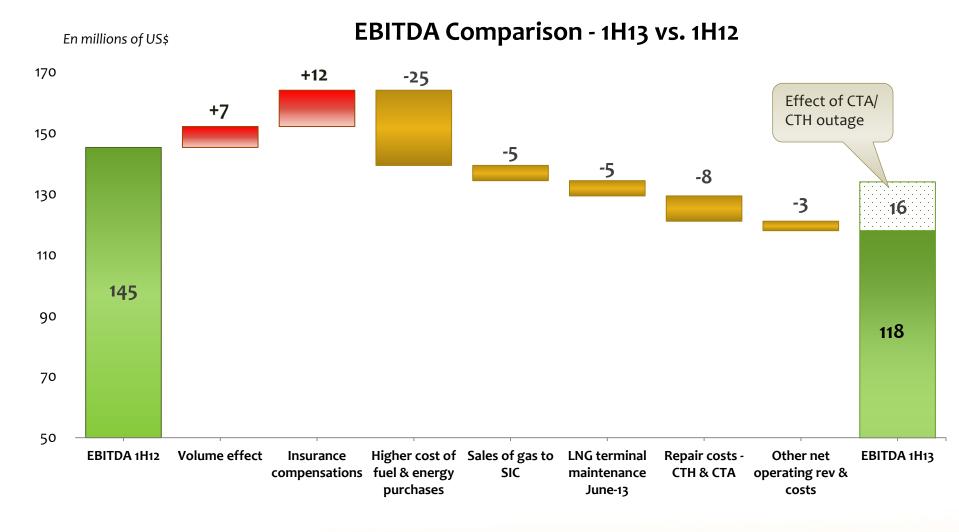
reflect the prices which E.CL pays for its spot energy purchases.



Income Statement (US\$ millions)	1H12	1H13	Var. %
Operating revenues	602.0	592.4	-3%
Operating income (EBIT)	79.1	45.8	-42%
EBITDA	145.2	117.9	-19%
Non-recurring items	1.1	4.7	327%
EBITDA w/o non-recurring items	144.1	113,2	-21%
Net income	46.6	8.1	-83%
Average realized monomic tariff (US\$/MWh)	120.8	110.8	-8%

- ✓ Despite a slight increase in physical energy sales, revenues decreased 3% due to lower tariffs:
 - ✓ End of higher-priced bridge PPAs; new and revised PPA tariffs reflecting lower-cost fuel mix;
 - ✓ EMEL PPA tariff affected by low Henry Hub levels and readjustment lag.
- ✓ EBITDA (w/o non-recurring items) decreased 21% mainly due to the following:
 - Planned and forced coal-fired plant outages throughout the 1H13 and the closure of the LNG terminal in June 2013 led to increased diesel generation, which implied higher fuel and energy purchase costs for E.CL.
- ✓ Net income decreased 83%:
 - ✓ Foreign-exchange loss (vs. foreign-exchange profit in 1H12) is the reason for an additional US\$9 million drop in the 1H13 net income.

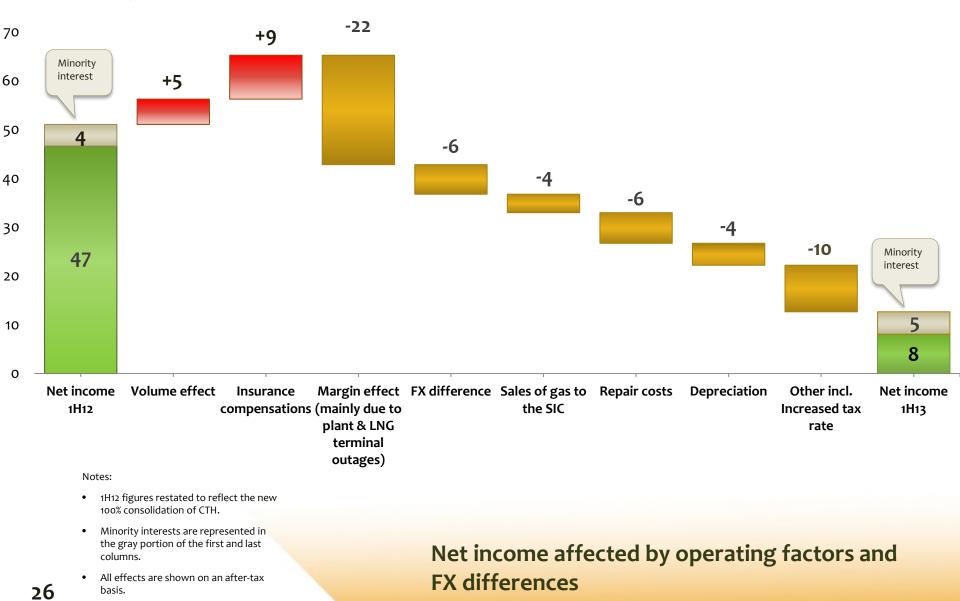






In millions of US\$

Net Income comparison 1H13 vs. 1H12









Gross Debt / LTM¹ EBITDA



Net Debt / LTM¹ EBITDA



LTM¹ EBITDA / LTM¹ Gross interest Expense



LTM = Last twelve months.

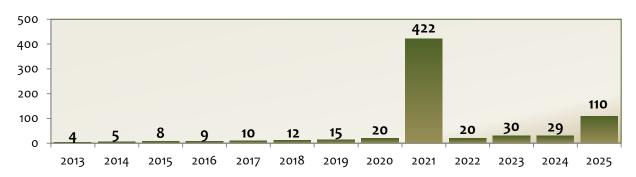
Note: 1H12 figures restated to reflect the new 100% consolidation of CTH

Financial ratios remain strong...



E.CL's Debt breakdown as of June 30, 2013

- ✓ 5.625%, 144-A/Reg-S bond for US\$400MM maturing January 15, 2021.
 - ✓ Bullet, unsecured, no financial covenants. YTM (7/23) = 4,55%.
- ✓ CTA Project Finance w/IFC & KfW:
 - ✓ **Amount:** US\$364MM outstanding following final disbursement for US\$93,8 million on October 30, 2012.
 - Amortization: Payable in semiannual installments starting June 15, 2011, with 25% balloon payment on June 15, 2025
 - ✓ Interest Rate: LIBOR + 2.75% p.a. with 25 bps step-ups every 3 years starting April 2016
 - ✓ **Swaps:** LIBOR fixed at 3.667% p.a. over notional at US\$223MM
- ✓ E.CL has lent US\$190 million to its 60%-owned CTH.
 - ✓ Payable in 10 semiannual instalments beginning March 31, 2013, at LIBOR + 3.55% p.a. (O/S @ 6/30/13=US\$180,6 million)



Note: 40% of principal debt repayments by CTH to E.CL have been netted out from E.CL's debt repayments

E.CL's financial debt as of o6/30/13

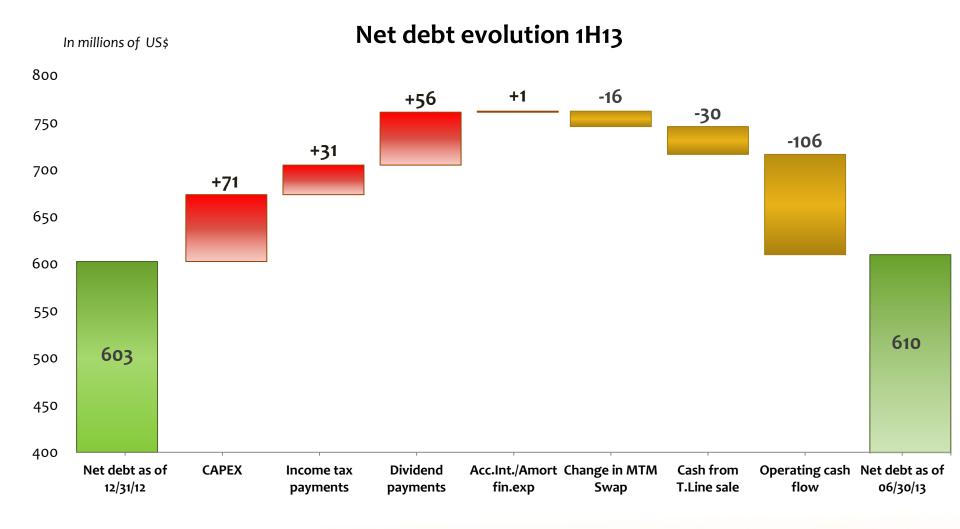
Total principal = US\$ 764MM

Breakdown by Interest

Variable
Rate
18%

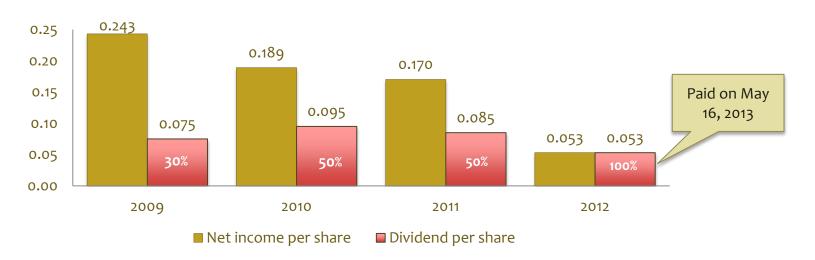
...with good liquidity, no significant debt maturities in the short run, only US dollar debt and mostly hedged.







Net income per share and dividends per share (US\$)



- ✓ E.CL's Board of Directors agreed to propose **dividend** payments equivalent to **100**% **of 2012's net income**, which was approved at the April 23 Annual Shareholders' Meeting.
- ✓ Dividends will total **USD 56,178,411,82**, or USD 0.0533351281 per share, were paid on **May 16**.


100% of 2012 net income was paid as dividends in May 2013, without jeopardizing liquidity.



International ratings						
	Solvency	Perspective	Date			
Standard & Poors	BBB-	Stable	November 2012			
Fitch Ratings	BBB-	Positive	August 2012			

National ratings				
	Solvency	Perspective	Shares	Date
Feller Rate	A+	Stable	1 st Class Level 2	December 2012
Fitch Ratings	А	Positive		August 2012
ICR	Α	Stable	1 st Class Level 3	January 2013





This presentation may contain certain forward-looking statements and information relating to E.CL S.A. ("E.CL" or the "Company") that reflect the current views and/or expectations of the Company and its management with respect to its business plan. Forward-looking statements include, without limitation, any statement that may predict, forecast, indicate or imply future results, performance or achievements, and may contain words like "believe", "anticipate", "expect", "envisage", "will likely result", or any other words or phrases of similar meaning. Such statements are subject to a number of significant risks, uncertainties and assumptions. We caution that a number of important factors could cause actual results to differ materially from the plans, objectives, expectations, estimates and intentions expressed in this presentation. In any event, neither the Company nor any of its affiliates, directors, officers, agents or employees shall be liable before any third party (including investors) for any investment or business decision made or action taken in reliance on the information and statements contained in this presentation or for any consequential, special or similar damages. The Company does not intend to provide eventual holders of shares with any revised forward-looking statements of analysis of the differences between any forward-looking statements and actual results. There can be no assurance that the estimates or the underlying assumptions will be realized and that actual results of operations or future events will not be materially different from such estimates.

This presentation and its contents are proprietary information and may not be reproduced or otherwise disseminated in whole or in part without E.CL's prior written consent.